

PREPAREDNESS GUIDE

Now would be a really bad time to not be prepared.

Any disasters, hazards or storms – we'll have you ready, so **You Can Deliever.**





READY. SET. DELIVER.

When disaster strikes be ready to deliver in a moment's notice. From lights to rain gear, generators to hydration solutions and more we are your source for disaster preparedness.

READY.

2023 Forecast / Areas Of Risk3

SET.

Checklist & Preparation4-5

DELIVER.

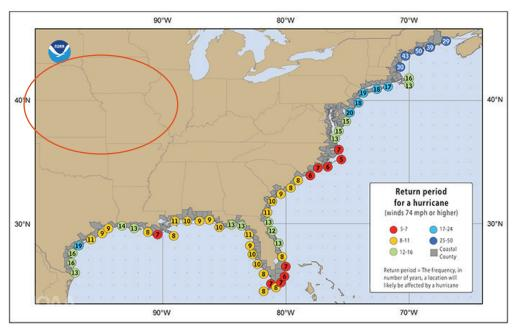
Portable Generator Safety Tips	6-7
Emergency Resources	8



AREAS OF RISK

While we anticipate a robust El Niño for the peak of the Atlantic hurricane season, the tropical and subtropical Atlantic have continued to anomalously warm to near-record levels. El Niño increases vertical wind shear in the Caribbean and tropical Atlantic, but the anomalous warmth in the tropical and subtropical Atlantic may counteract some of the typical El Niño-driven increase in vertical wind shear. The probability of U.S. major hurricane landfall is estimated to be near the long-period average. As is the case with all hurricane seasons, coastal residents are reminded that it only takes one hurricane making landfall to make it an active season for them. They should prepare the same for every season, regardless of how much activity is predicted.

Forecast Parameters Named Storms Named Storm Days	CSU Forecast for 2023*	
	15 60	
		Hurricanes
Hurricane Days	30	
Major Hurricanes	3	
Major Hurricane Days	7	
Accumulated Cyclone Energy+	125	



Source: CSU Tropical Weather & Climate Research

PREPAREDNESS CHECKLIST

HEAT STRESS SAFETY

- Bottled drinking water
- Electrolyte replacements
- ☐ Water coolers/ice chest
- Sunscreen

SAFETY

Fully stocked first aid kit

- Sanitation
- 🗌 Rainwear, Sunscreen, Nitrile Gloves

Marking paint

🗌 Barricade tape

Traffic cones, Floor cones, Barricades, Delineator, Warning flags, Warning lights,

Warning Kits

TEMPORARY POWER SOLUTIONS

Portable generators, Power stations, Temp Power cords

High Quality LED Work Lights

Flood lights

Extension cords

- Cable ties and cutters
- ☐ Wrench and pliers to turn off utilities

DAMAGE RESTORATION

- Ladders
- Fans & blowers
- Pressure washers
- Shovels, rakes and wheelbarrows

Drywall tools

Power tools

Plastic bags and sheeting PLP

READY. SET. DELIVER.

DISASTER PREPAREDNESS SOURCE



Shurtape Barricade Tape Duct Tape



Generac Generators Portable Generators



SKIL Cordless Chain Saw Reciprocating Saw



Pinnacle Climate Technologies Fans & Blowers



Pro Line Beverage Group Bottled Water



BullFrog Sunscreen



PLP-Poly Plastic Bags Sheeting



Igloo 5 Gal Jug 451



Radians

Southwire

Extension Cords

Lighting

Cortina

Warning & Flare Kits

Gloves, Safety Vests

OVERTIME™ Electrolyte Replacement



KNAACK Secure Jobsite Storage Solutions



Vanguard Safety Nitrile Gloves/First Aid



DAP Caulks/Sealants and Adhesives



Shurtape All weather, double thick duct tape



Seymour Marking Paint



Werner Ladders Ladders



Truper Tools Shovels, Rakes, Hoes Wheelbarrows



Wright Tool Wrenches and Pliers

5

WAREHOUSES FOR PICK-UP (Shipping and delivery is FOB only.)

Houston, TX Office Hours: 8AM-5PM (Mon - Fri) Will Call Hours: 7AM-5PM (Mon - Fri) 7301 Pinemont Drive, Houston, TX 77040 (800) 343-8923 Phone: (713) 675-4747

Dallas, TX Hours: 8AM-6PM (Mon - Fri) 9612 Chartwell Dr, Dallas, TX 75243 (800) 343-8923

Broussard, LA Hours: 8AM-5PM (Mon – Fri) 3719 Hwy 90 E, Broussard, LA 70518 (888) 913-6814

PORTABLE GENERATOR SAFETY TIPS

Provided by Generac

TAKE IT OUSTIDE

When using a portable generator for emergency power, it is important to be aware of potential hazards. Always keep these basic guidelines in mind when running your generator outside of your home so that you operate it responsibly and safely.

CARBON MONOXIDE AND VENTILATION

- Using a generator indoors can kill you in minutes. Exhaust contains carbon monoxide, a deadly poisonous gas you cannot see or smell.
- Never run a generator indoors or in partly enclosed areas such as garages.
- Only use outdoors and far from windows, doors, vents, crawl spaces and in an area where adequate ventilation is available and will not accumulate deadly exhaust gas.
- It is recommended that you install battery operated Carbon Monoxide alarms/detectors indoors according to manufacturer's instructions / recommendations.

GENERATOR PLACEMENT AND OPERATION

- · Keep children away from portable generators at all times.
- Allow at least five feet of clearance on all sides of the generator when operating.
- Generators can be used during a wide variety of weather temperatures, but should be protected from the elements when not in use to prevent shorting and rusting.
- Operate the generator only on level surfaces and where it will not be exposed to excessive moisture, dirt, dust or corrosive vapors.
- Inspect the generator regularly and contact the nearest authorized service provider for repair or part replacements.
- Always disconnect the spark plug wire and place the wire where it cannot contact the spark plug to prevent accidental starting when setting up, transporting, adjusting or making repairs to the generator.

ELECTROCUTION AND ELECTRICAL SHOCK HAZARDS

- Do not connect your generator directly to your home's wiring or into a regular household outlet.
- Always start or stop the generator only when no electrical loads are connected.
- Do not operate the generator in wet conditions such as rain or snow.



GP6500 49ST / MODEL #7690

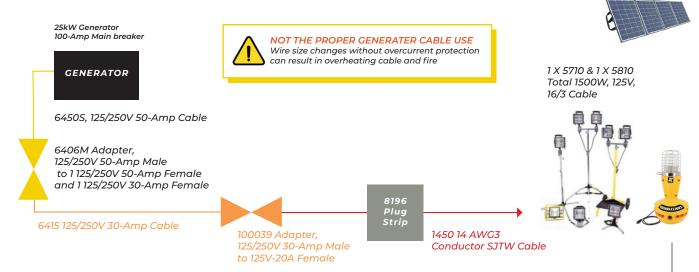
READY. SET. DELIVER.

PORTABLE GENERATOR SAFETY TIPS

Provided by Construction Electrical Products

POWER DISTRIBUTION UNITS

- Add overcurrent and GFCI protection to portable and temporary electrical systems, allowing a user to 'plug and play' safely and quickly without danger to themselves
- Keep job sites and work areas code compliant to the N.E.C. and OSHA
- · Allows the temporary power closest to where the work is being performed







6506 – 6 CIRCUIT





EMERGENCY RESOURCES

Keep the following contacts handy in case of an emergency:

FEMA

www.fema.gov 800-621-3362

FOOD SAFETY


www.fsis.usda.gov 888-674-6854

CDC EMERGENCY

Preparedness & Response https://emergency.cdc.gov 800-232-4636

In an emergency, call 911 for assistance

READY. SET. DELIVER.



WAREHOUSES FOR PICK-UP (Shipping and delivery is FOB only.)

Houston, TX Office Hours: 8AM-5PM (Mon – Fri) Will Call Hours: 7AM-5PM (Mon – Fri) 7301 Pinemont Drive, Houston, TX 77040 (800) 343-8923 Phone: (713) 675-4747

Dallas, TX Hours: 8AM-6PM (Mon – Fri) 9612 Chartwell Dr, Dallas, TX 75243 (800) 343-8923

Broussard, LA Hours: 8AM-5PM (Mon – Fri) 3719 Hwy 90 E, Broussard, LA 70518 (888) 913-6814